SUBURB FLYOVER REPORT

PHILLIP (HOUSE)

Prepared by Independent Property Group

PHILLIP - Suburb Map



Prepared on 03/10/2023 by Sales Admin Support, 02 6209 1550 at Independent Corporate Services Pty Ltd. © Property Data Solutions Pty Ltd 2023

(MU) Antimate a provided as an information source only. © ACT Planning and Land Authority October/2023. The Territory Data is the property of the Australian Capital Territory. No part of it may in any form or by any means (electronic, mechanical, microcopying, photocopying, recording or otherwise) be reproduced, stored in a retrieval system or transmitted without prior written permission. Enquiries should be directed to: Director, Customer Services ACT Planning and Land Authority GPO Box 1908 Canberra ACT 2601.

PHILLIP - Sales Statistics (Houses)

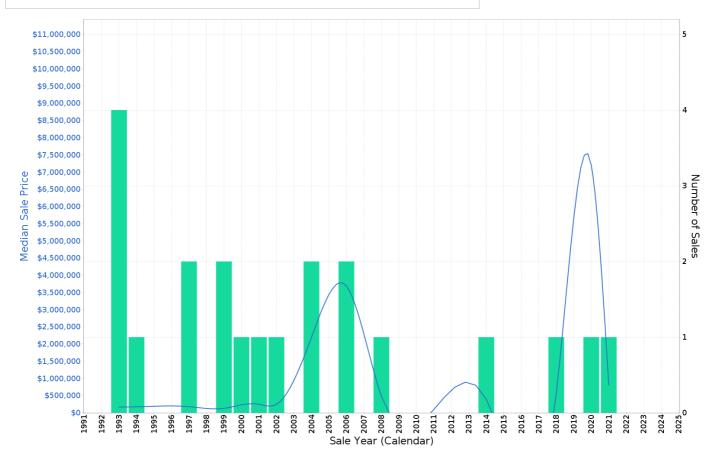
Year	# Sales	Median	Growth	Low	High
2005	0				
2006	2	\$ 3,686,250		\$ 272,500	\$ 7,100,000
2007	0				
2008	1	\$ 480,000		\$ 480,000	\$ 480,000
2009	0				
2010	0				
2011	0				
2012	0				
2013	0				
2014	1	\$ 390,000		\$ 390,000	\$ 390,000
2015	0				
2016	0				
2017	0				
2018	1	\$ 571,000		\$ 571,000	\$ 571,000
2019	0				
2020	1	\$ 7,200,000		\$ 7,200,000	\$ 7,200,000
2021	1	\$ 810,000	0.0 %	\$ 810,000	\$ 810,000
2022	0				
2023	0				

Median Sale Price

N/A

Suburb Growth

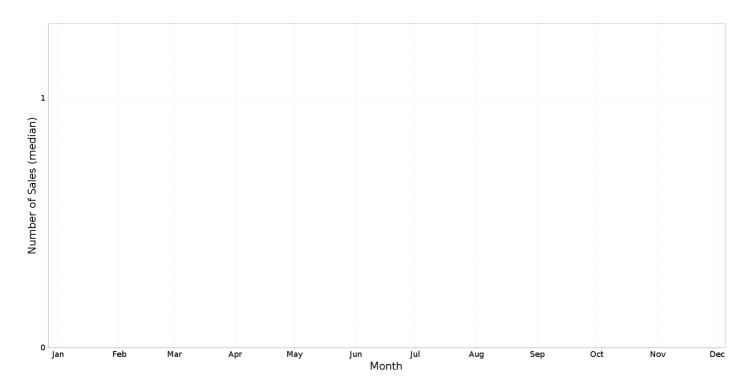
N/A



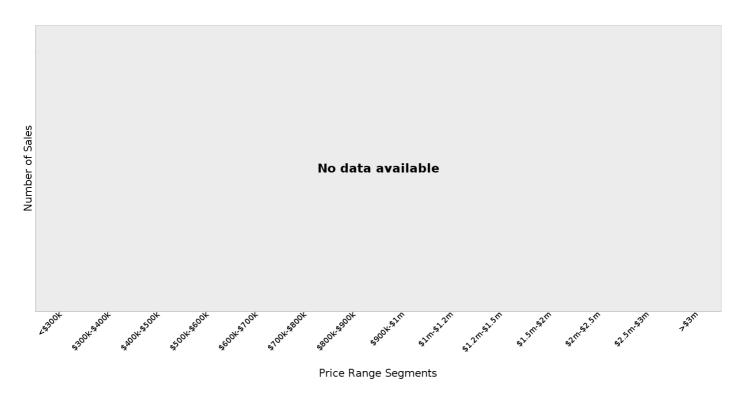
Prepared on 03/10/2023 by Sales Admin Support, 02 6209 1550 at Independent Corporate Services Pty Ltd. © Property Data Solutions Pty Ltd 2023

(ME) fraturals are properly of the Australian Capital Territory. © ACT Planning and Land Authority October/2023. The Territory Data is the property of the Australian Capital Territory. No part of it may in any form or by any means (electronic, mechanical, microcopying, photocopying, recording or otherwise) be reproduced, stored in a retrieval system or transmitted without prior written permission. Enquiries should be directed to: Director, Customer Services ACT Planning and Land Authority GPO Box 1908 Canberra ACT 2601.

PHILLIP - Peak Selling Periods (3 years)



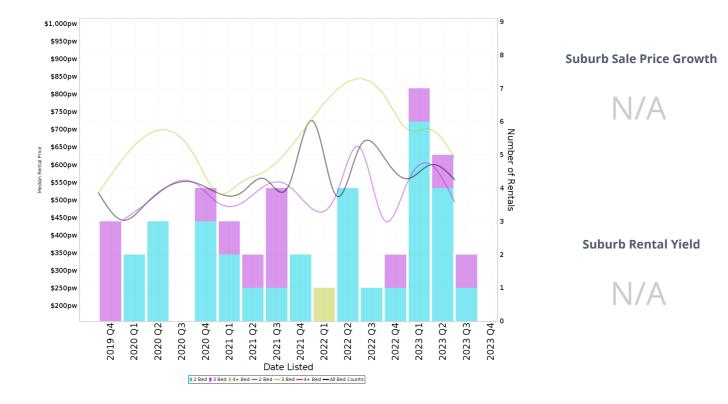
PHILLIP - Price Range Segments (12 months)



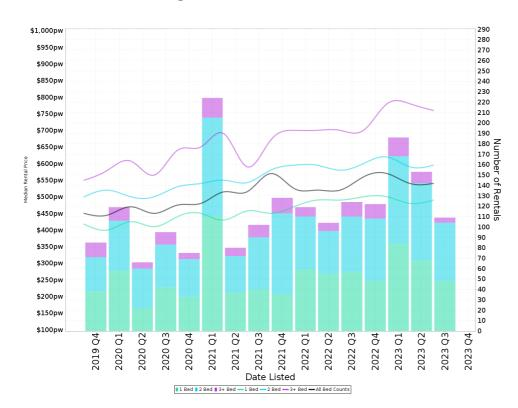
Prepared on 03/10/2023 by Sales Admin Support, 02 6209 1550 at Independent Corporate Services Pty Ltd. © Property Data Solutions Pty Ltd 2023

(ME) fraturals are properly of the Australian Capital Territory. © ACT Planning and Land Authority October/2023. The Territory Data is the property of the Australian Capital Territory. No part of it may in any form or by any means (electronic, mechanical, microcopying, photocopying, recording or otherwise) be reproduced, stored in a retrieval system or transmitted without prior written permission. Enquiries should be directed to: Director, Customer Services ACT Planning and Land Authority GPO Box 1908 Canberra ACT 2601.

Median Weekly Rents (Houses)



Median Weekly Rents (Units)



Suburb Sale Price Growth

-4.4%

Current Median Price: \$535,389 Previous Median Price: \$560,000 Based on 279 registered Unit sales compared over the last two rolling 12 month periods.

Suburb Rental Yield



Current Median Price: \$535,389 Current Median Rent: \$550 Based on 570 registered Unit rentals compared over the last 12 months.

Prepared on 03/10/2023 by Sales Admin Support, 02 6209 1550 at Independent Corporate Services Pty Ltd. © Property Data Solutions Pty Ltd 2023

(MC) Antiparticiparts and the property of the Australian Capital Territory. © ACT Planning and Land Authority October/2023. The Territory Data is the property of the Australian Capital Territory. No part of it may in any form or by any means (electronic, mechanical, microcopying, photocopying, recording or otherwise) be reproduced, stored in a retrieval system or transmitted without prior written permission. Enquiries should be directed to: Director, Customer Services ACT Planning and Land Authority GPO Box 1908 Canberra ACT 2601.

PHILLIP - Recently Sold Properties

Median Sale Price

Suburb Growth

N/A

Sold Properties

Based on recorded House sales within the 12 months (Oct '22 - Sep '23)

Based on a rolling 12 month period and may differ from calendar year statistics



oto not a

12

1

4 ENGLISH CT




Prepared on 03/10/2023 by Sales Admin Support, 02 6209 1550 at Independent Corporate Services Pty Ltd. © Property Data Solutions Pty Ltd 2023

PHILLIP - Properties For Rent

Median Rental Price \$590 /w

Based on 16 recorded House rentals within the last 12 months (Oct '22 - Sep '23)

Based on a rolling 12 month period and may differ from calendar year statistics



Rental Yield

N/A

Number of Rentals

Based on a rolling 12 month period and may differ from calendar year statistics

Prepared on 03/10/2023 by Sales Admin Support, 02 6209 1550 at Independent Corporate Services Pty Ltd. © Property Data Solutions Pty Ltd 2023